# Ages 19-25 Sub-Senior Artists

EXPLORE
OBSERVE
EMBIBE

**Explore famous Artists who are experts with the medium** 


Observe patterns and techniques used in the art work

Get a feel of the medium and learn the various techniques used

CREATE Choose your special pieces and start your creative journey







### Coffee Painting

Coffee painting is a more recent art form that has taken popularity. The mere shades that can be created using coffee can be used to create art ranging from portraits to landscapes and much more.

- Coffee Painting Master Artists
- Introduction to the medium
- Shade and depth creation
- Choosing what to create
- Artwork in action





#### Acrylic Painting - Advanced

Acrylic work delves into creating advanced abstract and realistic paintings of people, places, landscapes and floral work.

- Acrylic Master Artists Part II
- Advanced mixing, blending and shade creation
- Portrait and Landscapes
- Choosing what to create
- Artwork in action







#### Water Color - Advanced

Water colors can be used to create realistic art work that emulates live objects, landscapes or people. This lesson will go deeper into the intricacies of water color techniques to create realistic paintings.

- Water Color Master Artists Part II
- Wet in wet advanced technique
- Advanced gradient and color blending
- Realism using water color
- Choosing what to create
- Artwork in action





### Still Life Drawing

This lesson delves deeper into a painting or drawing of an arrangement of objects, typically including fruit and flowers and objects contrasting with these in texture, such as bowls and glassware.

- Still Life Master Artists
- Introduction to frame creation
- Understanding object placement and positioning
- About foreground, middle ground and background
- Frame set up
- Artwork in action



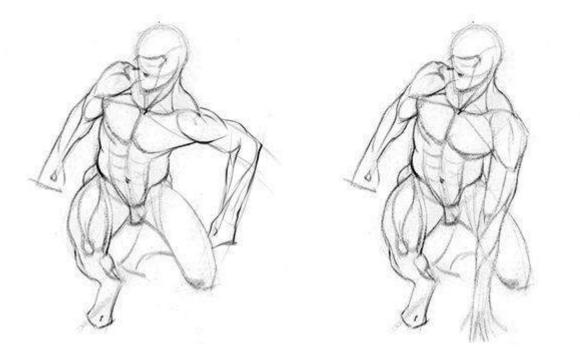


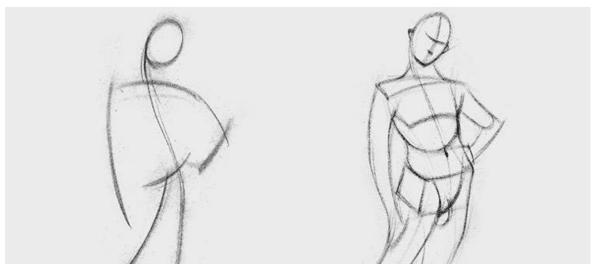


### Oil Painting

This lesson delves into oil painting techniques to create intricate landscapes, florals, portraits and still life work.

- Oil Pastel Master Artists
- Introduction to the oil pastel medium
- Mixing and blending
- Depth creation
- Choosing what to create
- Artwork in action







### **Human Anatomy**

This lesson delves deep into the study of human anatomy including the understanding of human limbs, muscles and postures.

- Human Anatomy Master Artists
- Proportion Study
- Limb and Muscle Study
- Posture Study
- Choosing what to create
- Artwork in action





#### **Gesture Drawing**

This lesson delves into understanding the dynamics of the human body and recreating it using pen and ink as a medium.

- Body proportions
- Body dynamics
- Motion study
- Choosing what to create
- Artwork in action





## **Project**

Students are to ideate and create their own work of art using the various media and techniques learnt.

- Brainstorming session
- Mood board creation
- Deciding what to create
- Artwork in action